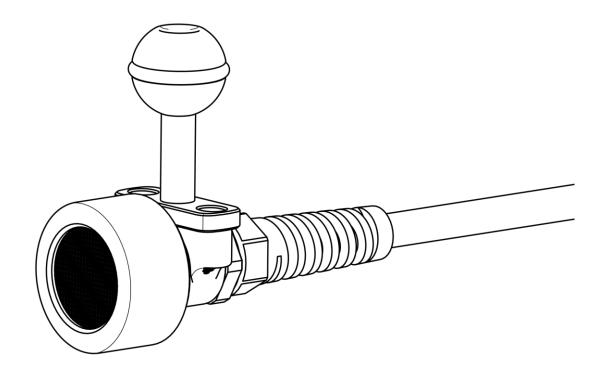
MARELUX

Hydrophone



User Manual

Please read this user manual carefully before starting to use the product, and use the product properly based on the thorough understanding of this user manual.

Technical Specification:

Sensitivity: -33±2 dB

S/N Ratio: 80 (Typ.) dB

Length :1m

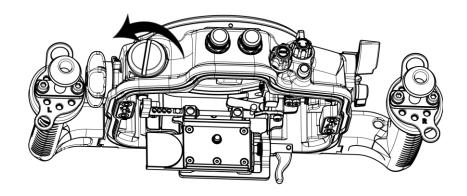
Material: Anodized Aluminum Alloy

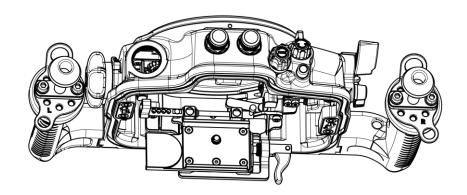
Waterproof depth: -100m

Weight in Air:300g

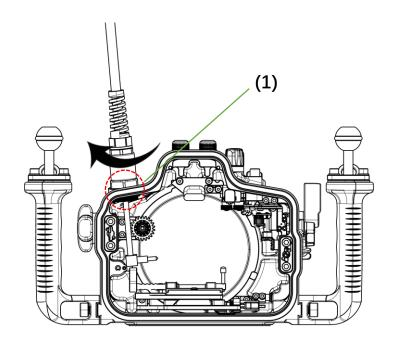
Connector Type: 3.5 mm Jack

Installation



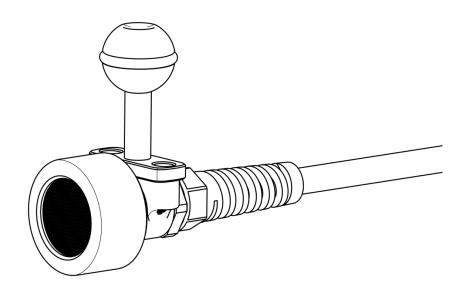


Rotate the cap on the housing counterclockwise to remove it.



Insert the hydrophone into the M24 port of the housing, and then rotate the component (1) in a clockwise direction as shown in the figure.

Installation



Attach the soundproof cover(1) as needed.

